Project	Catalog #	Туре	
Prepared by	Notes	Date	



🖌 Interactive Menu

- Order Information page 2
- Product Specifications page 4
- Photometric Data page 5
- Product Warranty

Top Product Features

HALO

SMD4 Series

4" Round and Square Surface Mount Downlight SMD4R & SMD4S

Typical Applications Residential

Product Certification



Refer to ENERGY STAR® Certified Products List. Can be used to comply with California Title 24 High Efficacy requirements Certified to California Appliance Efficiency Database under JA8.

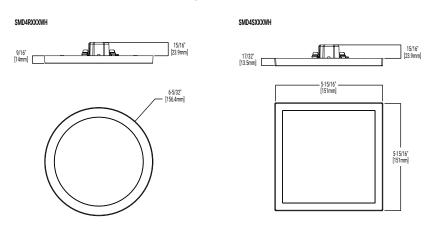
Product Features



air ee showertigh

- Ultra-low profile surface luminaire with wide distribution
 Ceiling or wall mounting in compatible junction boxes
- Retrofit 4" recessed downlights with screwbase adapter (SOLD SEPERATELY)
- Retroit 4 Tecessed downlights with sciewbase adapter (SOLD SEPERATE
- 2700K, 3000K, 3500K, 4000K or 5000K field selectable CCT; 90 CRI
- Dimmable with 120V dimmer

Dimensional and Mounting Details





HALO

Order Information

SAMPLE NUMBER: **SMD4R69SWH** = 4" Round Surface Mount Downlight, 600 lumen, 90CRI, Selectable CCT, White **Junction Box Installation**: Order junction box separately, as supplied by others, to complete installation. **Recessed Installation**: Order HALO recessed housing and SMD4ACCKIT separately to complete installation.

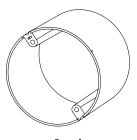
Models	Lumens	CRI / CCT	Finish	Accessories
Models	Lumens	CRI / CCT	Finish	Accessories
SMD4R = 4" Round Surface Mount Downlight, 120V SMD4S = 4" Square Surface Mount Downlight, 120V	6 = 600 lumen series	95 = 90CRI, 2700K - 5000K Field Selectable CCT	WH = Mate White	Designer Trims SMD4RTRMSN = 4" Round SMD Satin Nickel SMD4RTRMWH = 4" Round SMD White (paintable) SMD4RTRMWH = 4" Square SMD White (paintable) SMD4STRMWH = 4" Square SMD Tuscan Bronze SMD4STRMWH = 4" Square SMD Tuscan Bronze SMD4STRMWH = 4" Square SMD White (paintable) T24HWKIT = Title 24 Cable harness kit used to convert incandescent and low voltage housings to LED SMD4ACCKIT = SMD4 accessory kit includes friction clips and a Edison screwbase adapter for recessed housing installation.
Notes	Notes	Notes	Notes	Notes

Accessories

Designer Trims



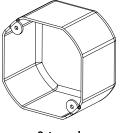
Junction Box Compatibility



Round Recommend 2" depth (1-1/2" minimum)



1-1/2" minimum depth



Octagonal Recommend 4" depth (2-1/8" minimum)

*This is a representative list of compatible junction boxes only. Information contained in this literature about other manufacturers' products is from published information made available by the manufacturer and is deemed to be reliable, but has not been verified. Cooper Lighting Solutions makes no specific recommendation on product selection and there are no warranties of performance or compatibility implied. Installer must determine that site conditions are suitable to allow proper installation of the mounting bracket in the box.



HALO

SMD4 SeleCCTable Series

Product Specifications

Housing

- Non-electrically conductive polycarbonate frame.
 High impact diffuse polystyrene lens provides shielding to the light guide with no pixilation
- Stamped aluminum housing provides thermal cooling achieving L70 at 50,000 hours in IC and non-IC applications

Gaskets

 Closed cell gasket achieves restrictive airflow and wet location requirements without additional caulking

Optics

 Precision acrylic light guide organizes source flux into wide distribution with 1.2 – 1.4 spacing criteria useful for general area illumination

LED

- Mid power led array provide a uniform source with high efficiency and long life
- Available in 90 CRI minimum, R9 greater than 50 and color accuracy within 3 SDCM provide color accuracy and uniformity

Driver

- Integral 120V 50/60Hz constant current driver provides noise free operation
- Continuous, flicker-free dimming from 100% to 5% with select leading or trailing edge 120V phase cut dimmers
- Dimming to 5% is best assured using dimmers with low end trim adjustment. Consult dimmer manufacturer for compatibility and conditions of use. (Note some dimmers require a neutral in the wallbox.)
- Inline electrical quick connect and E26 adapter (provided) provides mains connections.

Mounting/Retention

- Adjustable spider plate allows for quick installation into both junction boxes and recessed housings
- Friction blades included

Electrical Junction Box Mounting

- The SMD may be used in compatible electrical junction boxes in direct contact with insulation including spray foam insulation
- Suitable for installation in many 3-1/2" and 4" square, octagon, and round electrical junction boxes
- Installer must ensure compatibility of fit, wiring and proper mounting in the electrical junction box. This includes all applicable national and local electrical and building coded

Recessed Housing Mounting

Note: Use the SMDACCKIT which includes friction blades and Edison base adapter. (SOLD SEPERATELY)

 May be installed in IC recessed housings in direct contact with insulation
 Note: Not for use in recessed housing in direct contact with spray foam insulation. Refer to NEMA LSD 57-2013

Designer Skins (Sold Separately)

- SMD skins are accessory rings in both round and square. These skins attach to the SMD for a permanent finish. Refer to the SMD accessories specification sheet for details.
 - Matte White (Paintable)
 - Satin Nickel
 - Tuscan Bronze

Compliance

- cULus listed / certified for use with Halo housings, classified for use with other's housings, when used with SMDACCKIT (Sold Seperately), see instruction sheet for conditions of acceptability.
- Wet and Damp Location listed, airtight per ASTM-E283
- Suitable for use in closets, compliant with NFPA® 70, NEC® Section 410.16 (A)(3) and 410.16 (C)(5)
- EMI/RFI emissions per FCC 47CFR Part 15B
- Contains no mercury or lead and RoHS compliant.Photometric testing in accordance with
- IES LM-79-08
- Lumen maintenance projections in accordance with IES LM-80-08 and TM-21-11
- Can be used for State of California Title 24 high efficacy luminaire compliance, reference the California Energy Commission Title 20 Appliance Efficiency Database for current listings
- Can be used for International Energy Conservation Coe (IECC) and Washington State Energy Code high efficiency luminaire compliance

Warranty

 Five year limited warranty, consult website for details. www.cooperlighting.com/legal

Energy Data

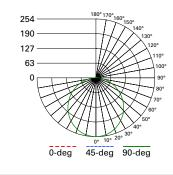
	Round	Square	
Lumens (5000K models)	738	787	
Input Power	9 W	9 W	
Input Current	0.077 A	0.079 A	
Efficiency	89 lm/W	84 lm/W	
Input Voltage	120V		
Frequency	60 Hz		
CRI	90 CRI		
Power Factor	0.98		
T Ambient	-30 - +40°C		
Sound Rating	Class A		



HALO

SMD4 SeleCCTable Series

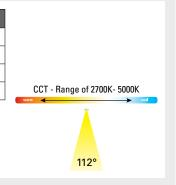
Photometric Data




SMD4R69SWH - 3000K.IES Spacing criterion: (0-180) 1.26 (90-270) 1.26

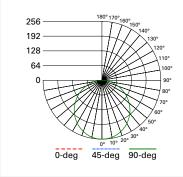
(Diagonal) 1.38 Beam Angle: 112° Lumens: 737 Input Watts: 9.1 W Efficacy: 81 LPW Test Report: SMD4R69SWH - 3000K.IES

Zonal Lumen	Lumens	% Lumens
0-30	196	26.5
0-40	321	43.5
0-60	569	77.2
0-90	732	99.3



SMD4R69SWH	ССТ	Watts	Lumens	LPW	CRI
600 Lumen 4" Round Selectable CCT	2700K	9.3	702	75.2	93
	3000K	9.4	718	76.7	93
	3500K	9.4	733	78.4	94
	4000K	9.4	747	79.9	94
	5000K	9.3	763	81.7	93



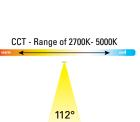


SMD4S69SWH - 3000K.IES Spacing criterion: (0-180) 1.26

(90-270) 1.28 (Diagonal) 1.38 Beam Angle: 112°


Lumens: 741 Input Watts: 9.2 W Efficacy: 81 LPW Test Report: SMD4S69SWH - 3000K.IES

Zonal Lumen	Lumens	% Lumens
0-30	198	26.7
0-40	324	43.7
0-60	575	77.6
0-90	738	99.5



SMD4S69SWH	ССТ	Watts	Lumens	LPW	CRI
600 Lumen 4" Square Selectable CCT	2700K	9.5	710	74.8	92
	3000K	9.5	724	76.1	93
	3500K	9.5	738	77.4	94
	4000K	9.5	749	78.5	94
	5000K	9.5	757	79.4	93

PRODUCT SPECIFICATIONS





Cooper Lighting Solutions 1121 Highway 74 South Peachtree City, GA 30269 P: 770-486-4800 www.cooperlighting.com © 2021 Cooper Lighting Solutions All Rights Reserved. Specifications and dimensions subject to change without notice.